

For Pressures to 45 bar...Capacities to 9 000 kg/h

## Description

rapping and

Armstrong offers its 300 Series forged carbon steel traps for vertical installation with a choice of screwed, socketweld or flanged connections.

A unique leverage system multiplies the force provided by the bucket to open the valve against system pressure. The mechanism is free-floating, and has no fixed pivots to create wear or friction.

Because the mechanism is located at the top of the trap, no dirt can collect on the orifice. Small particles of dirt are held in suspension until discharged by the full differential purging action when the bucket sinks, pulling the valve off the

The discharge orifice is surrounded by a water seal, preventing live steam loss. Automatic air venting is provided by a small vent hole in the bucket, which provides continuous automatic air and CO<sub>2</sub> venting at steam temperature.

Inverted bucket traps drain continuously, allowing no condensate backup. They are also resistant to water hammer.

#### For Superheat Service:

- Don't oversize the orifice; a restricted orifice may be advisable. 1.
- Specify a burnished valve and seat and an extended inlet tube and check 2. valve
- Provide a drip leg of adequate diameter and length. 3
- Provide a generous length (600-900 mm) of inlet piping, with the trap below 4. the main.
- Don't insulate the trap or the inlet piping 5.

#### Connections

Screwed BSPT and NPT Socketweld Flanged DIN or ANSI (welded)

#### Materials

Body:	ASTM A105
	Models 312, 313, 316 are also available with cast 316
	stainless steel bodies and all stainless steel internals
Internals:	All stainless steel – 304 (larger sizes have cast iron bucket
	weights)
Valve and seat:	Stainless Steel 17-4PH (<35 bar)
	Titanium (>35 bar)

#### Options

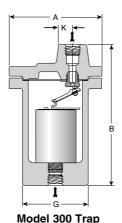
- Stainless steel internal check valve
- Thermic vent bucket 17 bar maximum
- Scrub wire

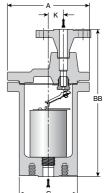
#### **Specification**

Inverted bucket steam trap, type ... in forged carbon steel, with continuous air venting at steam temperature, free-floating stainless steel mechanism, and discharge orifice at the top of the trap. Maximum allowable back pressure 99% of inlet pressure.

### How to Order

- Specify: Model number
  - Size and type of pipe connection. When flanges are required, specify type of flange in detail
  - Maximum working pressure that will be encountered or orifice size
  - Any options required





Series 300 FW Trap

#### Table ST-94-1. Pressure-Temperature Rating for Forged Steel Traps

Model No.	Maximum Oper. Pr., Saturated Steam	Maximum Allowable Pressure (Vessel Design)† of Pressure - Containing Parts at Indicated Temperature						
		-28°C / +343°C	371°C	399°C	427°C			
	bar	bar						
310	27,5	53	53	50	41			
312	41,5	41	41	38,5	34,5			
313	45	74	74	67	54			
314	45	78	77	68	56			
315	45	70	66,5	59	47,5			
316	45	76	72	65	52			

Notes: Maximum operating pressure to be marked on nameplate will be determined by actual orifice used.

Maximum allowable pressures shown in boldface will be marked on nameplate, unless otherwise requested.

Traps with flanges may have different pressure-temperature ratings.

Maximum back pressure is 99% of inlet pressure.

# Table ST-94-2. 300 Series Bottom Inlet, Top Outlet Trap (dimensions in mm)

Add suffix "CV" to trap number for internal check valve.										
Model No. Screwed or SW Model No. Flanged	310 310-FW	312 312-FW	313 313-FW	314 314-FW	315 315-FW	316 316-FW				
Pipe Connections	15 – 20	15 - 20 - 25	15 - 20 - 25	25 – 32	25 - 32 - 40	40 – 50				
"A" Flange Diameter	114	171	203	219	248	302				
"B" Face-to-Face (screwed & SW)	202	259	295	348	381	435				
"BB" Face-to-Face (flanged PN100*)	282 – 287	307 - 314 - 320	343 - 349 - 355	409 – 411	442 - 444 - 446	499 – 505				
"G" Body Outside Diameter	78	121	130	146	168	213				
"K" & Outlet to & Inlet	14,3	31,7	36,5	36,5	44,4	54,0				
Number of Bolts (junction cap - body)	6	6	8	}	9	10				
Weight in kg (screwed & SW)	4,5	13,6	22,0	31,8	44,5	81,2				
Weight in kg (flanged PN100*)	5,5 - 6,5	14,5 - 15,5 - 16	22,5 - 23,5 - 24	36,5 - 37,0	45,5 - 47,5 - 49	85,8 - 87,8				

\* Other flange sizes, ratings and face-to-face dimensions are available on request.

Shade indicates products that are CE Marked according to the PED (2014/68/UE). All the other models comply with the Article 4.3 of the same directive. + May be derated depending on flange rating and type.

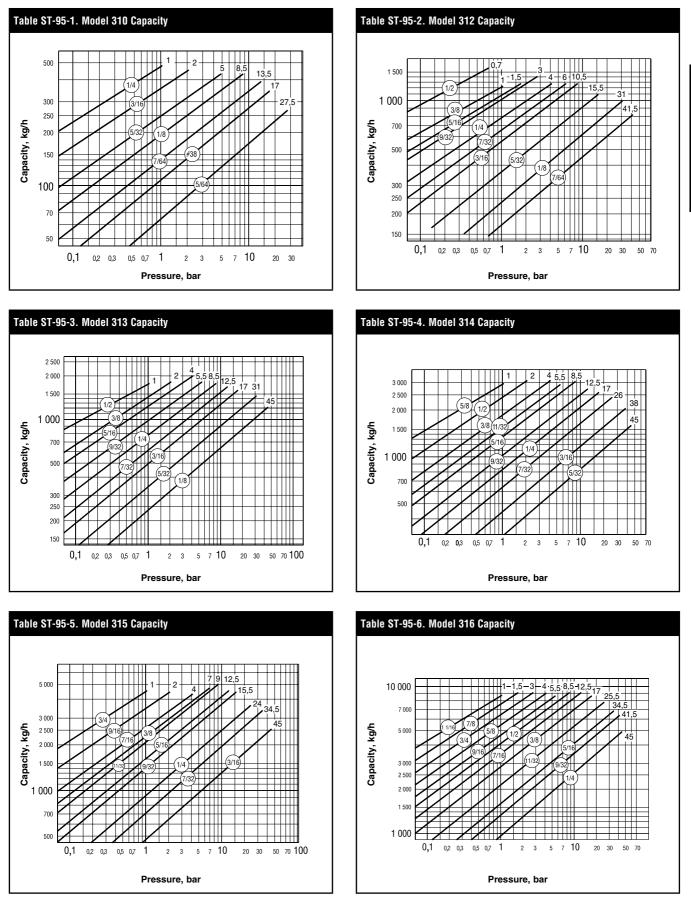
All dimensions and weights are approximate. Use certified print for exact dimensions. Design and materials are subject to change without notice.

G

# **300 Series Inverted Bucket Steam Traps** Forged Carbon Steel for Vertical Installation

For Pressures to 45 bar...Capacities to 9 000 kg/h





All dimensions and weights are approximate. Use certified print for exact dimensions. Design and materials are subject to change without notice.

Armstrong International SA • Parc Industriel des Hauts-Sarts (2<sup>e</sup> Avenue) • 4040 Herstal • Belgium Tel.: +32 (0)4 240 90 90 • Fax: +32 (0)4 240 40 33 www.**armstrong**international.eu • info@**armstrong**international.eu